### ÜBERSICHTSZEICHNUNG ASSEMBLY DRAWING







# E-ZESTY CF (MY23)

Datum: 05-07-2022 Version: 01

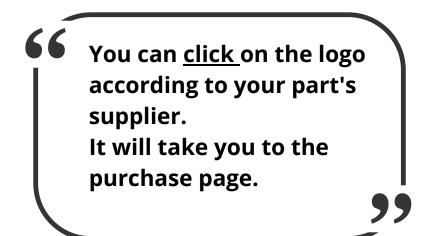


E-ZESTY CF (MY23) date: 05-07-2022 version: 01

page 1 / 12

# HOW TO USE EXPLODED VIEW

В	OM-ID	Description	Specification	Torque	QTY	Service Kit nr.
	1	Counter sunk screw (Set)	IS2 - M3 x 8 mm	1 Nm	2	КНВ00025 🗿 🎥





=	٠ 🌑		<b>₽</b> KH800			Q, X 🖻 Semain	e 47	θ.	<b>n</b> A	ŵ
Commander -	Info commandes • Service •	Actu • Bidons personnalisés •	Aide Accentry	Offres				t: c.corderot@a	ccell-group	a.com +
Accessoires +	Freins - Fourches et Suspensi	on + Composants + E-Bike et Mo	bilité Urbaine +	Électronique Et Lumières +	Nutrition et soins +	Vêtements et chaussures +	Roues et pneus +	Atelier et Entretien +	Transmissi	on +

Vélos - Promotions -

Accuell / Rechercher / Weigs / Service Kits / JEU DE SUPPORTS ENTRÉE DE CÂBLES MOTEUR YAMAHA E-BIKE HAIBIKE ALLTRACK GAUCHE/DROITE NOIR



#### JEU DE SUPPORTS ENTRÉE DE CÂBLES MOTEUR YAMAHA E-BIKE HAIBIKE ALLTRACK GAUCHE/DROITE NOIR 2023

TRK ALLTRACK YAMAHA CABLE INLET SET

Comprend: support d'entrée de câbles gauche et droite, vis.

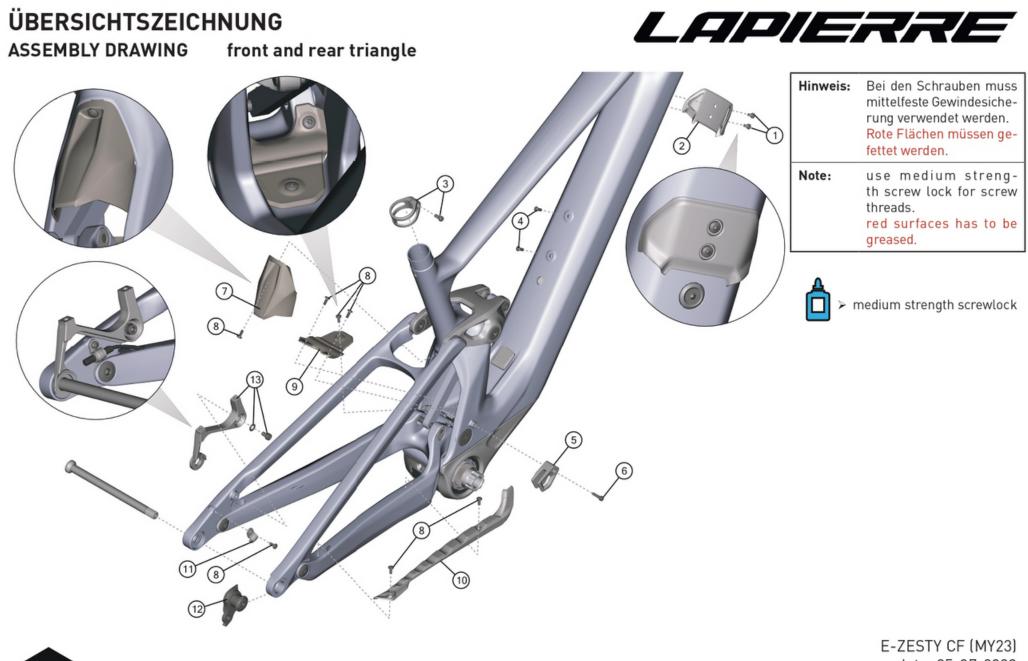
Numéro d'article: KHB00025 Code-barres: 8715957603410 Référence fournisseur: KHB00025

#### Stock 🛩

Prix public € 9,99



0 🖬 🗐 🖉 🖪





# **ÜBERSICHTSZEICHNUNG** ASSEMBLY DRAWING front and rear triangle



BOM-ID	Description	Specification	Torque	Service kit	QTY
1	Screw	M5			2
2	Fork bumper			KLP00019 😳 kits	1
3	Seatclamp incl. screw	Ø34,9/hex key 4 - M5 x 12 mm		KLP00022 🚳 🕌	1
4	Lens head screw	hex key 3 - M5 x 12 mm	6 Nm		2
5	Chain guide			KLP00020 🚳 🕌	1
6	Cylinder head screw	M4		KLP00020 🥸 🏭	1
7	Shock fender			KLP00017 💿 🕌	1
8	Button head screw (stainless steel)	TX20 - M4 x 10 mm		KLP00017 🎯 kiks	7
9	Main pivot mudguard			KLP00017 🚳 🕌	1
10	Chainstay protector			KLP00016 🥸 湖	1
11	Speed sensor holder			KLP00021 😳 kiks	1
12	UDH derailleur hanger + nut	Don't grease the thread!	25 Nm	🎯 bike	1
13	Rear brake mount adapter incl. cylinder head screw and washer	hex key 5 - M6 x 16 mm ø 6,4 mm	11 Nm	KLP00015 🎯 🏭	1

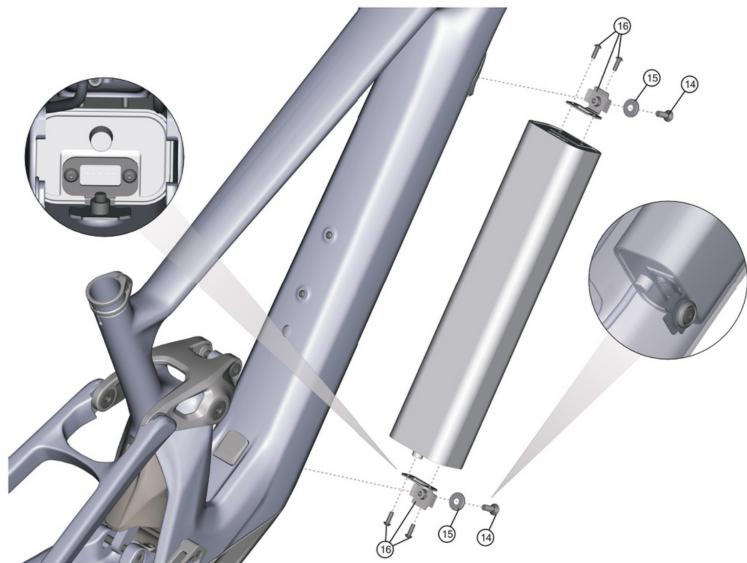


E-ZESTY CF (MY23) date: 05-07-2022 version: 01

page 3 / 12

# ÜBERSICHTSZEICHNUNG ASSEMBLY DRAWING battery mount





Hinweis:	Bei den Schrauben muss mittelfeste Gewindesiche- rung verwendet werden. Rote Flächen müssen ge- fettet werden.	
Note:	use medium streng- th screw lock for screw threads. red surfaces has to be greased.	



medium strength screwlock



# ÜBERSICHTSZEICHNUNG ASSEMBLY DRAWING battery mount



BOM-ID	Description	Specification	Torque	Service kit	QTY
14	Counter sunk screw	hex key 4 - M6 x 18 mm	8 - 10 Nm		2
15	Washer	ø 6,4 mm			2
16	battery fix mount incl screws				2

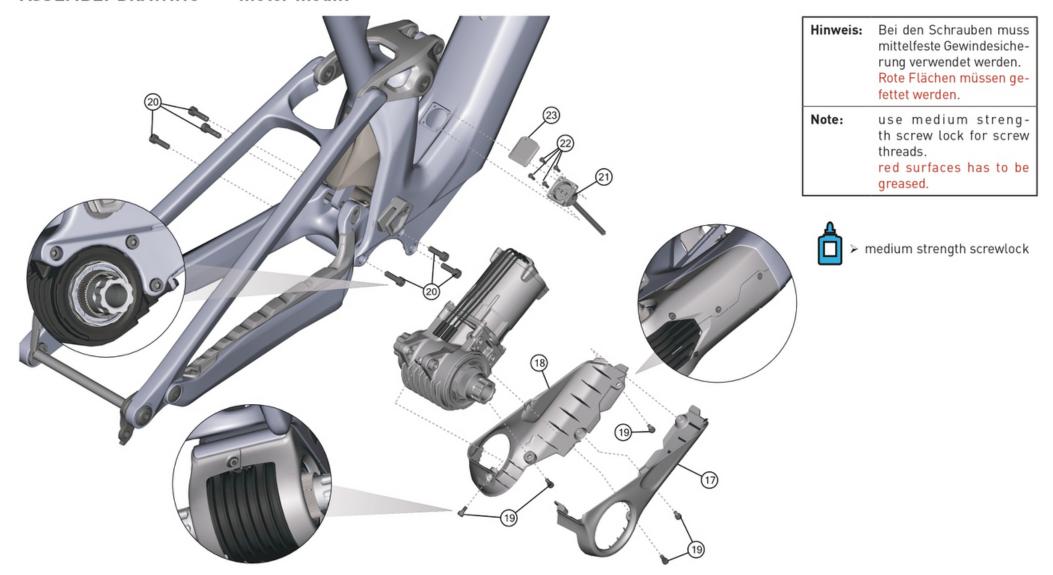


E-ZESTY CF (MY23) date: 05-07-2022 version: 01

page 5 / 12

#### ÜBERSICHTSZEICHNUNG ASSEMBLY DRAWING motor mount





Ø

## ÜBERSICHTSZEICHNUNG ASSEMBLY DRAWING motor mount



BOM-ID	Description	Specification	Torque	Service kit	QTY
17	Motor cover right side			KLP00018 🥸 🎎	1
18	Motor cover left side			KLPOOO18 🥸 🎉	1
19	Cylinder head screw	hex key 3 - M4 x 8 mm		KLP00018 🚳 🎉	5
20	Cylinder head screw	TX30 - M6 x 18 mm	10 Nm	Fazua 60A114000A	6
21	Charge port			Fazua 61A102000A	1
22	Countersunk head screw	hex key 2 - M3 x 10 mm	1 Nm		4
23	Charge port cover			Fazua 61A105000A	1

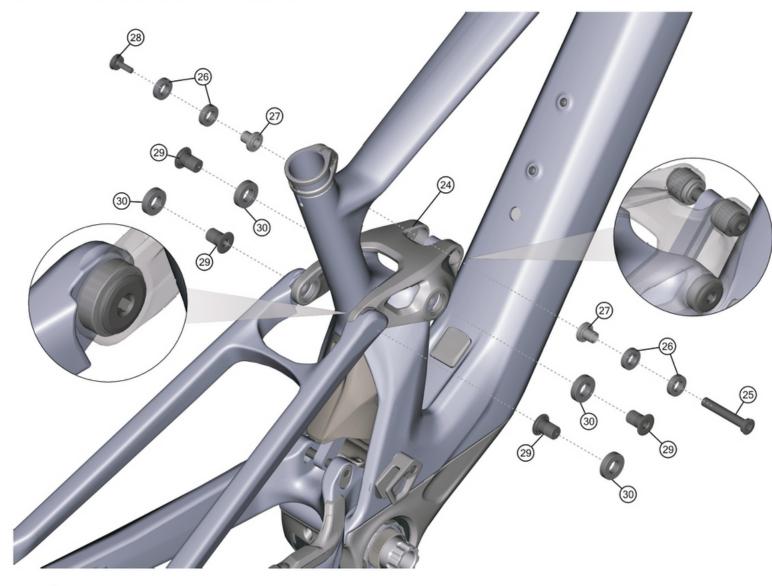


E-ZESTY CF (MY23) date: 05-07-2022 version: 01

page 7 / 12

### ÜBERSICHTSZEICHNUNG ASSEMBLY DRAWING rockerlink





Hinweis:	Bei den Schrauben muss mittelfeste Gewindesiche- rung verwendet werden. Rote Flächen müssen ge- fettet werden.	
Note:	use medium streng- th screw lock for screw threads. red surfaces has to be greased.	



medium strength screwlock

# ÜBERSICHTSZEICHNUNG ASSEMBLY DRAWING rockerlink

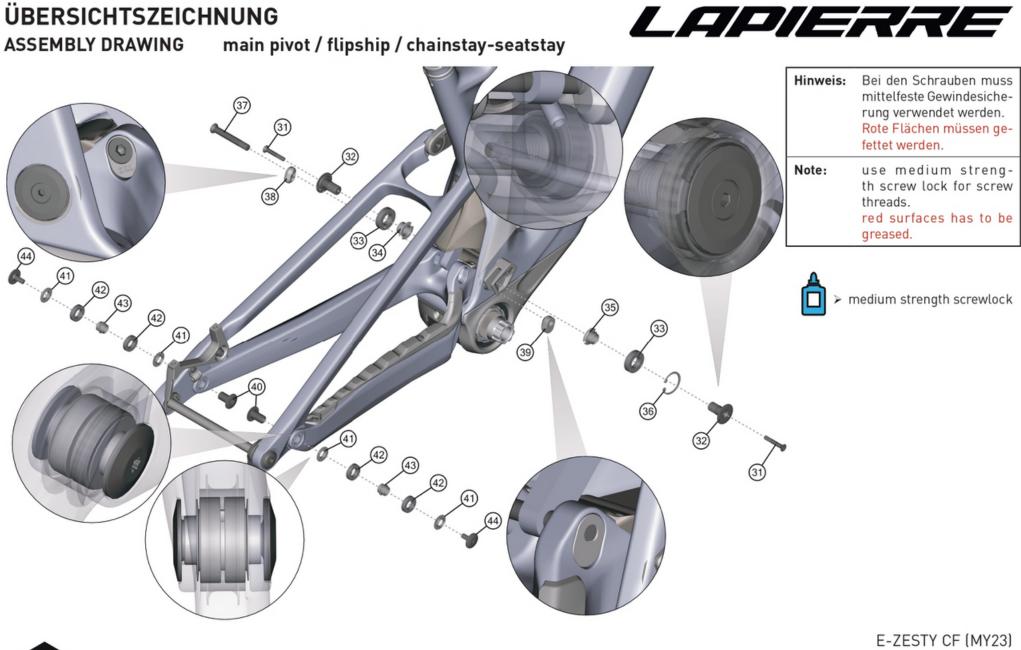


BOM-ID	Description	Specification	Torque	Service kit	QTY
24	Link			KLP00014 🥸 🎎	1
25	Shock axle-link			KLP00012 🚳 🎎	1
26	Bearing 6800	Ø 19 x 10 x 5 mm		KLP00013 🚳 🎎	4
27	Shock washer			KLP00012 🚳 🎎	2
28	Shock screw-link			KLP00012 🚳 🎎	1
29	Link screw			KLP00012 🚳 🎎	4
30	Bearing 6901	Ø 24 x 12 x 6 mm		KLPOOO13 🥸 🎎	4



E-ZESTY CF (MY23) date: 05-07-2022 version: 01

page 9 / 12





#### **ÜBERSICHTSZEICHNUNG** ASSEMBLY DRAWING



main pivot / flipship / chainstay-seatstay

BOM-ID	Description	Specification	Torque	Service kit		QTY
31	Countersunk main pivot lock			KLP00012 🚳	arts	2
32	Main pivot screw			KLP00012 📀	arts	2
33	Bearing 6902	Ø 28 x 15 x 7 mm		KLP00013 🚳	bikē arts	2
34	Main pivot spacer left side			KLP00012 📀	bike arts	1
35	Main pivot spacer right side			KLP00012 📀	bike arts	1
36	Circlip			KLP00012 🚳	arts	1
37	Flipship axle			KLP00012 🚳	arts	1
38	Flipship washer			KLP00012 🚳	bike arts	1
39	Flipship nut			KLP00012 🚳	arts	1
40	Axle SST-CST			KLP00012 🚳	bike arts	2
41	Washer SST-CST			KLP00012 🚳	arts	4
42	Bearing 6801	Ø 21 x 12 x 5 mm		KLP00013 🥸	arts	4
43	Spacer SST-CST			KLP00012 🚳	bike arts	2
44	Screw SST-CST			KLP00012 🚳	arts	2



## ÜBERSICHTSZEICHNUNG ASSEMBLY DRAWING



FACT SHEET:	
SHOCK LENGTH:	205 MM
SHOCK HARDWARE TOP:	20 MM x M8
SHOCK HARDWARE BOTTOM:	30 MM x M8
HEADSET TOP:	ZS 56
HEADSET BOTTOM:	ZS 56
SEATPOST DIAMETER:	31,6 MM
CLAMP INNER DIAMETER:	34,9 MM
BOTTOM BRACKET:	
KICKSTAND:	
ISCG STANDARD:	
CARRIER MOUNT:	NO
FENDER COMPATIBLE:	NO

DROPPER SEATPOST READY:	YES
WATTERBOTTLE MOUNT:	1x 0,5 L
MAXIMUM PERMISSIBLE TOTAL WEIGHT:	120 KG
MAXIMUM TIRE SIZE:	
WHEEL SIZE:	29" / 27,5"
QUICK RELEASE LENGTH:	177,5 MM
OVER-LOCKNUT DIMENSION (O.L.D.):	148 MM
FD CLAMP SIZE:	
FD TYPE:	
ENGINE:	Fazua Ride60
BATTERY:	Fazua 420 WH
DISPLAY:	Remote FX

Þ

E-ZESTY CF (MY23) date: 05-07-2022 version: 01

page 12 / 12